At A Glance: FAIRFIELD COUNTY

Formed in 1785, Fairfield County nestled between the two thriving metropolitan areas - Columbia, South Carolina and Charlotte, North Carolina. It's county seat, Winnsboro, is just 28 miles from Columbia and 66 miles from Charlotte. Fairfield County has built a reputation for attracting both domestic and international businesses, like BOMAG Americas, Mekra Lang, and Sea Pro Boats. The county has ample industrial space located throughout its 687 square miles of business friendly soil to continue growing its company portfolio.



INFRASTRUCTURE

The Central SC Region is home to four major interstates, all easily accessible throughout the region: I-20, I-26, I-77, I-95. These interstates make for smooth travel when commuting to the region's major airport and the state's major port.



Running through the center of the county, Interstate 77 provides direct access into SC's capital, Columbia, and Charlotte, NC.



20 miles S



28 miles W



87 miles E



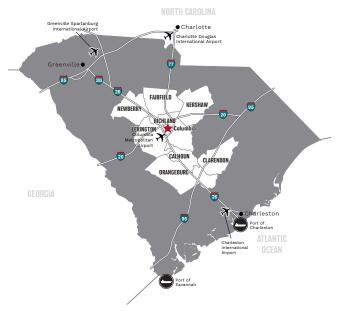
Columbia Metropolitan Airport (CAE): as little as a 30 minute drive away, it features a UPS air hub and Foreign Trade Zone 127.



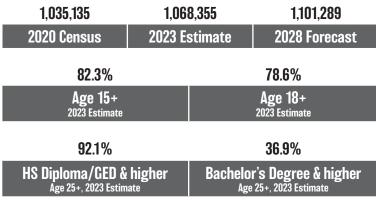
Port of Charleston: accessible within a 2 hour drive; nationally recognized as one of the most efficient and effective ports. New Hugh Leatherman Terminal opened in 2021 to accomodate larger neo-Panamax vessels.



Rail system served by Norfolk Southern.



60-MINUTE DRIVE TIME POPULATION



Source: US Census Bureau, Census 2010 Summary File 1. Esri forecasts for 2023 and 2028.





EXISTING INDUSTRY



ΑΙΙ INDUSTRIES

9%

\$526

RETAIL

TRADE



MANUFACTURING

\$1.507

WHOLESALE



PUBLIC. ADMINISTRATION



COMPANY

SOCIAL ASSISTANCE



ADMINISTRATIVE &



ACCOMMODATION &



PROFESSIONAL SERVICES



\$1.570 FINANCE & INSURANCE

\$940 & WARFHOUSING

TRANSPORTATION





Source: Bureau of Labor Statistics, QCEW 2022

DRIVE TIME LABOR FORCE



TOP PRIVATE EMPLOYERS

Source: Central SC records and Reference USA

EMPLOYEES

EMPLOYMENT: JULY 2023

Labor Force: 9,548

Unemployment Rate: 4.9%

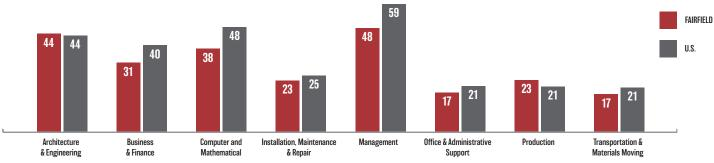
Per Capita Income: \$48,634



Source: US Bureau of Labor Statistics



HOURLY WAGES FOR SELECT OCCUPATIONS



Source: Lightcast, Occupation Table, Average Hourly Earnings, 2022-2023; wage values have been rounded to whole dollar

